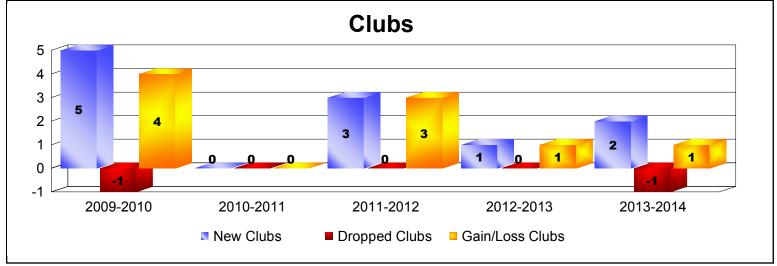
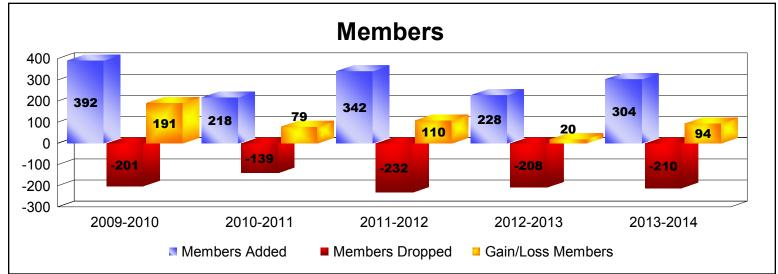
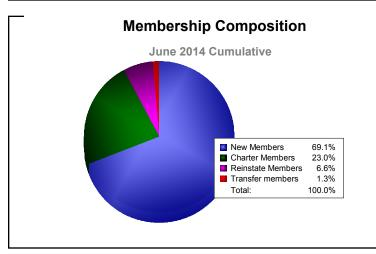
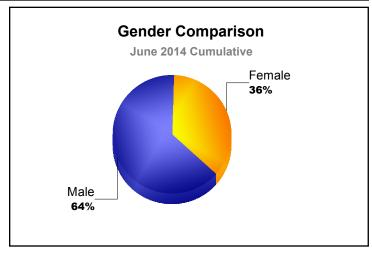
District D 1 As of June 2014 Cumulative

Year	New Clubs	Dropped Clubs	Gain/ Loss Clubs	New Members	Charter Members	Reinstate Members	Transfer Members	Total Member Added	Total Members Dropped	Gain/ Loss Members
2009-2010	5	-1	4	206	171	10	5	392	-201	191
2010-2011	0	0	0	202	1	13	2	218	-139	79
2011-2012	3	0	3	251	69	17	5	342	-232	110
2012-2013	1	0	1	188	28	9	3	228	-208	20
2013-2014	2	-1	1	210	70	20	4	304	-210	94
Average	2	0	2	211	68	14	4	297	-198	99









MBR0065 Page 1 of 1 9/2/2014 12:29:07PM